
# Zenlia Home Store Item # HM-4192-0PA-43



STANDARD PREMIUM FOAM



STAINLESS STEEL CUP HOLDER

### FUNCTION

Manual recline with pull latch Power recline with toggle switch Armless pieces have manual recline with discreet D-Pull handle Armless pieces have power recline with discreet button switch Power Recline with LED Cupholder switch when LED option is selected

#### **OPTIONS**

Antique Brass Cup Holder Stainless Steel Cup Holder Black LED Cup Holder

#### ACCESSORIES

Battery Pack Battery Y-Cable HTS Sectional Connectors

### SEATING COMFORT

Semi-attached back cushions with fibre filling Full, chaise-style seat cushions with high-resiliency, high density foam core in polyester wrap

Back Suspension: Sinuous springs to provide premium comfort and support.

Seat Suspension: Heavy gauge sinuous springs, engineered to provide premium comfort and endurance.


#### FRAME

All Frames Are constructed from engineered wood products, hardwood or softwood: joints are pinned and glued for uniformity and strength

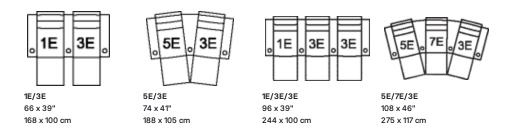
## COVERS

Leather Fabric

# Zenlia Home Store Item # HM-4192-0PA-43



## **POPULAR CONFIGURATIONS**



SKU 4R/4E and 8R/8E are intended to only be used adjacent to skus with arms. If connected to an armless side, there could be gaps.

#### DIMENSIONS

Seat Depth: 22" / 57 cm Seat Height: 21" / 52 cm Arm Depth: 35" / 88 cm Arm Height: 26" / 66 cm Reclined Depth: 67" / 171 cm

Dimensions shown as Width x Depth x Height.

Dimensions are correct at the time of printing and are subject to change without notice. Actual measurements for each item may vary from what is shown here. Please allow up to a +/- 1 inch difference. Availability may vary by region.